



Date:



Mar 20, 2023

中国认可 国际互认 检测 **TESTING CNAS L0327** 

**Test Report** Number: SZHH01765721

MEIZHOU SPOTON SPORTS EQUIPMENT Applicant:

TECHNOLOGY CO., LTD LIANGNENG ROAD EAST, HIGH-TECH INDUSTRY PARK, SHEJIANG TOWN, MEI COUNTY, MEIZHOU

(XINJINWEI TECHNOLOGY CO.,LTD R&D CENTER), GUANGDONG, CHINA

**ZHOU XIONGJUN** Attn:

Sample Description:

Four (4) pieces of submitted sample said to be : Item Name **Bicycle Helmet** 

Item/Model No. **J03** 

L(58-61CM) Helmet Size.

Material for Helmet Shell PC+EPS+Glue Pieces

Manufacturer Spoton Factory Spoton Country of Origin
Date Sample Received China

Jan 10, 2023

Testing Period Jan 10, 2023 ~ Mar 20, 2023



#### Tests conducted:

As requested by the applicant, refer to attached page(s) for details.











Test Report Number: SZHH01765721

Conclusion:

Tested sample
Submitted helmets

Standard EN 1078:2012+A1:2012 Standard Specification for Helmets Worn by Users of Pedal Cycles, Skateboards and Roller Skates

Result Pass

Authorized by: For Intertek Testing Services Shenzhen Ltd.

Andy, Fu Bo

Title: Asst. Manager CNAS Approved Signatory

Page 2 of 12







Test Report Number: SZHH01765721

**Tests Conducted** 

1 Standard Specification for Helmets Worn by Users of Pedal Cycles, Skateboards and Roller Skates

As per EN 1078:2012+A1:2012: standard specification for helmets worn by uses of pedal cycles, skateboards and roller skates.

Number of samples tested: Four (4) sets.

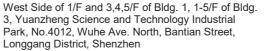
Helmets size: 58-61cm

Test headform: 605mm(EN960:2006)

Clause	Test Items	Result
4.1	Materials	
	For those parts of the helmet coming into contact with the skin, the material	
	used should be known not to undergo appreciable alteration from contact with	
	sweat or with substances likely to be found in toiletries.	
4.0	Materials shall not be used which are known to cause skin disorders.	
4.2	Construction  The helmet normally consists of a magne of absorbing impact energy and	Р
	The helmet normally consists of a means of absorbing impact energy and means of retaining the helmet on the head in an accident.	
	The helmet should be durable and withstand handling. The helmet shall be so	
	designed and shaped that parts of it (visor, rivets, ventilators, edges, fastening	
	device and the like) are not likely to injure the user in normal use. NOTE	
	Helmets should:	
	- have low weight;	
	- be ventilating;	
	- be easy to put on and take off;	
	- be usable with spectacles;	
	- not significantly interfere with the ability of the user to hear traffic noise.	
4.3	Field of vision	Р
	When tested in accordance with 5.7 there shall be no occultation in the field of	(Horizontally:
	vision bounded by angles as follows (see Figure 1 in EN 1078:2012+A1:2012):	>105°
	- horizontally: min. 105° from the longitudinal vertical median plane to the left	Upwards:
	and right hand sides;	>25°
	- upwards: min. 25° from the reference plane;	Downwards
4.4	- downwards: min. 45° from the basic plane.	>45°)
4.4	Shock absorbing capacity	P
	The helmet shall give protection to the forehead, rear, sides, temples and crown of the head.	(See
		appendix)
	When tested in accordance with 5.3 and 5.4 the peak acceleration shall not, for each impact, exceed 250 $g$ for the velocity of 5,42 (+0.1, 0), m/s on the flat	
	anvil, and 4,57 (+0.1, 0)m/s on the kerbstone anvil.	
	anvii, and 4,57 (10.1, 0)m/s on the kerbstone anvii.	
	NOTE These are theoretically equivalent to 1 497 mm and 1 064 mm drop	
	heights respectively.	
4.5	Durability	Р
	After being tested the helmet shall not exhibit damage that could cause	(No damage
	significant injury to the wearer (sharp edges, points).	& significant
		injury)
4.6	Retention system	
4.6.1	General	Р

Page 3 of 12





Tel:+86755 26020111 www.intertek.com www.intertek.com.cn









**Test Report** SZHH01765721 Number:

**Tests Conducted** 

Jonaactea		
	Means shall be provided for retaining the helmet on the wearer's head. All parts of the retention system shall be securely attached to the helmet.	
4.6.2	Chin strap	Р
	The chin strap shall not include a chin cup. Any chin strap shall be no less than 15 mm wide (W). Chin straps may be fitted with means of enhancing comfort for the wearer.	(W: 16.0mm)
4.6.3	Fastening device Any retention system shall be fitted with a device to adjust and maintain tension in the system. The device shall be capable of adjustment so that the buckle does not sit on the jaw bone.	Р
4.6.4	Colour No part of the retention system shall be coloured green.	P (Black)
	NOTE It is recommended that the opening mechanism be marked with red or orange colour.	
4.6.5	Strength When tested in accordance with 5.5, the dynamic extension of the retention system shall not exceed 35 mm and the residual extension shall not exceed 25 mm. For this purpose, extension includes slippage of the fastening device.  Damage to the retention system shall be accepted provided that the above requirements are met.	P (See appendix)
	NOTE In this test, slippage of the fastening device can be measured and recorded separately from other contributions to the extension but this is for information only and is not subject to a separate requirement.	
4.6.6	Effectiveness When tested in accordance with 5.6 the helmet shall not come off the headform.	P (Did not come off)
4.6.7	Ease of release Following the strength test in accordance with 5.5 and with the load still applied, it shall be possible to open the release system with one hand.	Р
5.2	Inspection and determination of mass Inspect the helmet to ascertain whether it is suitable for its intended purpose and fulfils the general requirements in 4.2.  Determine the mass of the helmets of the same size submitted for testing. Calculate and record the mean value in g rounded off to the nearest 10 g,	P (See appendix)
	stating the size of the helmet.	



Tel:+86755 26020111 www.intertek.com









**Test Report** SZHH01765721 Number:

	_	-	
Tests	$C \sim r$	าสเม	atad.
1 6212	COL	Iuu	LLEU

Conducted		
6	Marking Each helmet shall be marked in such a way that the following information is easily legible by the user and is likely to remain legible throughout the life of the helmet:  a) number of this European Standard; b) name or trademark of the manufacturer; c) designation of the model; d) designation, which shall be one or more of the following: Helmet for pedal cyclists, skateboarders or roller skaters; e) size or size range of the helmet, quoted as the circumference (in centimeters) of the head which the helmet is intended to fit; f) weight of the helmet (the average mass in grams determined according to 5.2); g) year and quarter of manufacture; h) following text:  "Warning! This helmet should not be used by children while climbing or doing other activities when there is a risk of strangulation/hanging if the child gets trapped with the helmet."  In addition, if the helmet has components made of material which are known to be adversely affected by contact with hydrocarbons, cleaning fluids, paints, transfers or other extraneous additions, the helmet shall carry an appropriate warning.	P
	If there is a consumer sales packaging, the information specified in a), b), d) and h) shall also be given on that package. The text shall be of minimum font	NA
7	Information supplied by the manufacturer With every helmet, clear information in the language of the country of sale shall be given as follows:  a) that the helmet can only protect if it fits well and that the buyer should try different sizes and choose the size which feels secure and comfortable on the head; b) that the helmet should be adjusted to fit the user, e.g. the straps positioned so that they do not cover the ears, the buckle positioned away from the jawbone and the straps and buckle adjusted to be both comfortable and firm; c) how the helmet should be positioned on the head to ensure the intended protection is provided (e.g. hat it should be placed so as to protect the forehead and not be pushed too far over the back of the head); d) that a helmet cannot always protect against injury; e) that a helmet subjected to a severe impact should be discarded and destroyed; f) a statement of the danger of modifying or removing any of the original component parts of the helmet other than as recommended by the manufacturer, and that helmets should not be adapted for the purpose of fitting accessories in a way not recommended by the manufacturer.	Р

Abbreviation: P = Pass; NA = Not Applicable

Intertek Testing Services Shenzhen Ltd.

深圳天祥质量技术服务有限公司





www.intertek.com







**Test Report** Number: SZHH01765721

**Tests Conducted** 

## Appendix:

Intertek Testing Services Shenzhen Ltd.

深圳天祥质量技术服务有限公司

## Section 5.2 - Inspection and determination of mass

Sample No.	Mass (g)
1	323.1
2	320.1
3	325.2
4	315.1
Average(rounded off to nearest 10g)	320.8(320)

# Section 4.4–Shock absorbing capacity Ambient temperature at time of test: 22.3°C

Sample No.	Environment Impact	Test anvil	Location Impact	Velocity (m/s)	Peak (Gn)	Compliant
1	High	Kerbstone	Front	4.61	96.3	Pass
		Flat	Rear	5.45	166.2	Pass
2	Low	Flat	Left	5.43	197.6	Pass
		Kerbstone	Right	4.59	112.7	Pass
3	Artificial	Kerbstone	Rear	4.60	108.3	Pass
	ageing	Flat	Crown	5.44	193.1	Pass

### Section 4.6.5-Retention system strength

Sample No.	Dynamic extension (mm)	Residual extension (mm)	Compliant
2	19.5	9.4	Pass
3	18.3	7.5	Pass



Tel:+86755 26020111 www.intertek.com









**Test Report** SZHH01765721 Number:

**Tests Conducted** 

## **Photos for reference**













**Test Report** SZHH01765721 Number:

**Tests Conducted** 







Tel:+86755 26020111 www.intertek.com www.intertek.com.cn








**Test Report** Number: SZHH01765721

**Tests Conducted** 

Intertek Testing Services Shenzhen Ltd.

深圳天祥质量技术服务有限公司





Tel:+86755 26020111

www.intertek.com.cn










**Test Report** Number: SZHH01765721

**Tests Conducted** 







Tel:+86755 26020111 www.intertek.com www.intertek.com.cn







**Test Report** Number: SZHH01765721

**Tests Conducted** 







Tel:+86755 26020111 www.intertek.com www.intertek.com.cn









Test Report Number: SZHH01765721

**Tests Conducted** 

End of report

The statements of conformity reported have considered the decision rule agreed, namely that Intertek have taken account of measurement uncertainty as calculated by Intertek, and applied according to ILAC-G8/09:2019 (Non-binary acceptance based on guard band  $\mathbf{w} = \mathbf{U}$ ) except designation from the customer, regulation or test specification. This decision rule only applies to the numeric test results.

The sample(s) and sample information hereto are provided by the client who shall be solely responsible for the authenticity and integrity thereof. The results shown in this report relate only to the sample(s) received and tested. It is not intended to be a recommendation for any particular course of action. Intertek does not accept a duty of care or any other responsibility to any person other than the Client in respect of this report and only accepts liability to the Client insofar as is expressly contained in the terms and conditions governing Intertek's provision of services to you. Intertek makes no warranties or representations either express or implied with respect to this report save as provided for in those terms and conditions. We have aimed to conduct the review on a diligent and careful basis and we do not accept any liability to you for any loss arising out of or in connection with this report, in contract, tort, by statute or otherwise, except in the event of our gross negligence or wilful misconduct. This report shall not be reproduced unless with prior written approval from Intertek.



Tel:+86755 26020111 www.intertek.com

